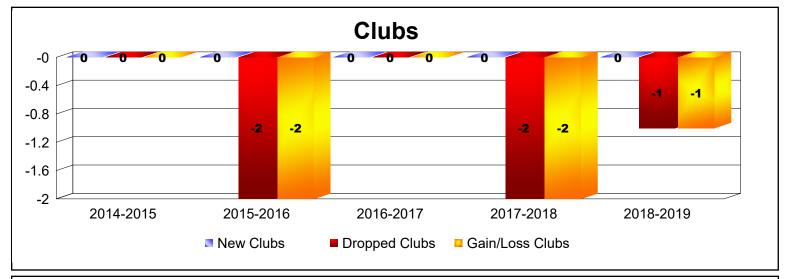
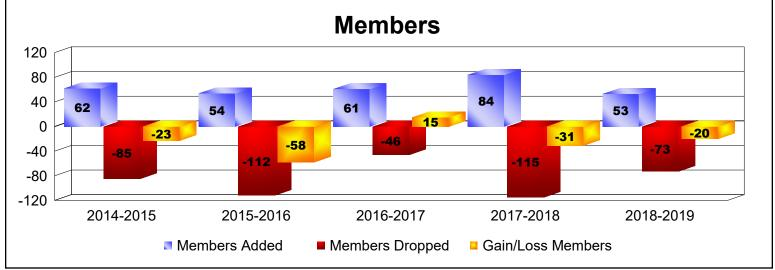
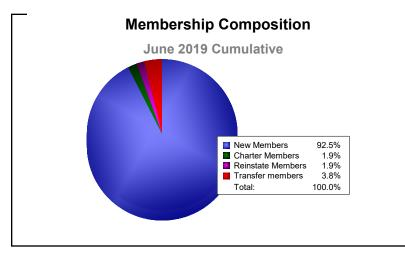
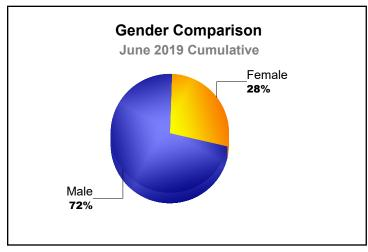
District 38 N As of June 2019 Cumulative

Year	New Clubs	Dropped Clubs	Gain/ Loss Clubs	New Members	Charter Members	Reinstate Members	Transfer Members	Total Member Added	Total Members Dropped	Gain/ Loss Members
2014-2015	0	0	0	60	1	1	0	62	-85	-23
2015-2016	0	-2	-2	46	1	2	5	54	-112	-58
2016-2017	0	0	0	59	0	1	1	61	-46	15
2017-2018	0	-2	-2	81	0	2	1	84	-115	-31
2018-2019	0	-1	-1	49	1	1	2	53	-73	-20
Average	0	-1	-1	59	1	1	2	63	-86	-23









MBR0065 Page 1 of 1 10/23/2019 1:29:24PM